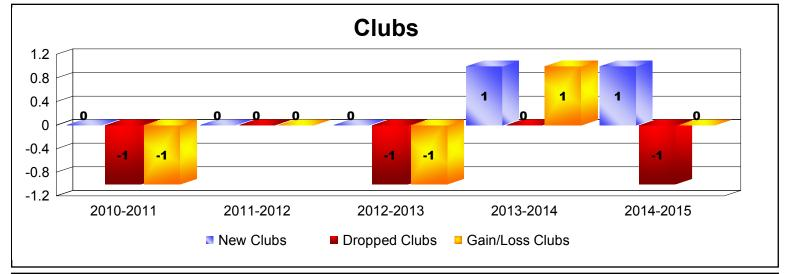
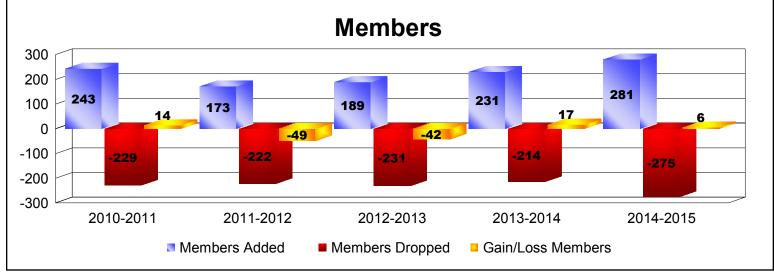
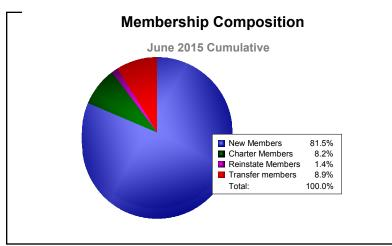
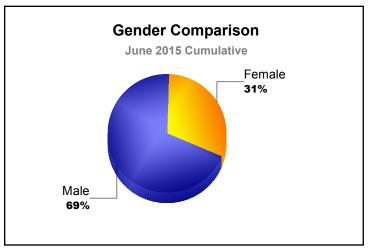
District 201N2 As of June 2015 Cumulative

Year	New Clubs	Dropped Clubs	Gain/ Loss Clubs	New Members	Charter Members	Reinstate Members	Transfer Members	Total Member Added	Total Members Dropped	Gain/ Loss Members
2010-2011	0	-1	-1	207	0	8	28	243	-229	14
2011-2012	0	0	0	152	0	6	15	173	-222	-49
2012-2013	0	-1	-1	162	0	2	25	189	-231	-42
2013-2014	1	0	1	186	23	9	13	231	-214	17
2014-2015	1	-1	0	229	23	4	25	281	-275	6
Average	0	-1	0	187	9	6	21	223	-234	-11









MBR0065 Page 1 of 1 7/23/2015 9:09:14AM